

TECH SHEET BATHTUBS IN-OUT AVAS1041Z




Bathtubs In-Out AVAS1041Z

Benedini Associati, 2009

Freestanding bathtub, narrow edge





Finishes



Round bathtub in white Exmar with overflow hole. Tapware can be positioned on the tub edge, wall mounted or floor standing. It is mandatory to use waste trap .MET0477. (.MET0434 for tubs on display).

For an easier installation of the bathtubs we recommend to use the template for the positioning of the waste trap AKITPZVAS.

Materials used: Exmar.

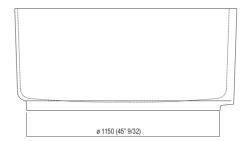
Height:	60.0 cm	23" 5/8 inches	
Diameter:	130.0 cm	51" 1/8 inches	
Capacity:	520.0 l	137 gal	
Weight:	132.0 kg	291 lbs	
Packaging measurements:	143 x 143 x 68 cm	56"2/8 x 56"2/8 x 26"6/8 inches	
Weight with packaging:	231.0 kg	509 lbs	



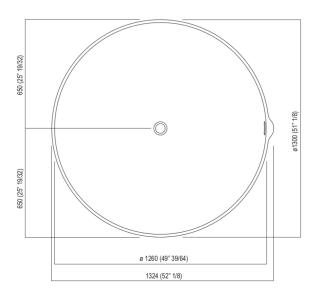
TECH SHEET BATHTUBS IN-OUT AVAS1041Z



Main dimensions





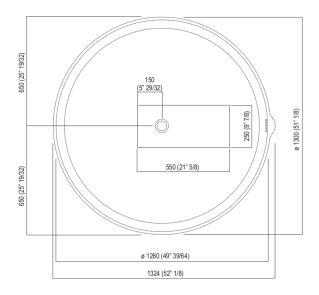




TECH SHEET BATHTUBS IN-OUT AVAS1041Z



Dimensions for recess

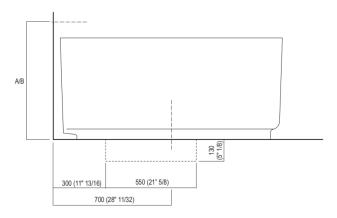




TECH SHEET BATHTUBS IN-OUT AVAS1041Z



Dimensions for wall mounted taps



		A*	B**
FEZ	(ARUB050000L, ARUB051000L, ARUB150000C,	750 (27"1/2)	-
	ARUB151000C, ARUB1089S, ARUB190000C,		
	ARUB191000C, ARUB1091S)		
MEMORY (ARUB1076S, ARUB1077S, ARUB1040S)		750 (27"1/2)	-
SUITE	(ARUB1107S)	750 (27"1/2)	-
SQUARE (ARUB0932N, ARUB0933N)		-	700 (27"1/2)
SEN	(ASEN0912V)	-	700 (27"1/2)

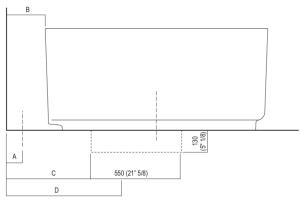
^{*} inserasse gruppo / axial distance for tap
** filo inferiore gruppo / Tap's lower edge



TECH SHEET BATHTUBS IN-OUT AVAS1041Z



Dimensions for freestanding spouts



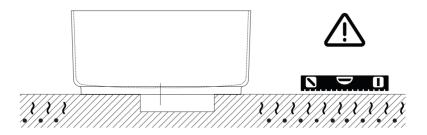
		А	В	С	D
FEZ	(ARUB140, RAUB145, ARUB170N)	80 (3"1/8)	188 (7"13/32)	450 (17" 1/16)	850 (33" 15/32)
MEMORY	(ARUB1078, ARUB1072, ARUB1033)	80 (3"1/8)	188 (7"13/32)	450 (17" 1/16)	850 (33" 15/32)
SQUARE	(ARUB0961L, ARUB0934L,	80 (3"1/8)	138 (5"7/16)	400 (15" 3/4)	800 (31" 1/2)
	ARUB0935NL, ARUB0936NL,				
	ARUB0952L, ARUB1024N)				
SUITE	(ARUB1108S)	80 (3"1/8)	138 (5"7/16)	400 (15" 3/4)	800 (31" 1/2)
SEN	(ASEN0911)	80 (3"1/8)	138 (5"7/16)	400 (15" 3/4)	800 (31" 1/2)



TECH SHEET BATHTUBS IN-OUT AVAS1041Z



Note



La vasca deve essere installata su un pavimento perfettamente piano. The bathtub must be positioned on a flat floor surface.

E' necessario predisporre a pavimento un pozzetto. It is necessary to prepare a recess in the floor.

Evitare di realizzare impianti di riscaldamento nell'area sottostante la vasca. Avoid the installation of floor heating plants in the area under the bathtub.